

Damper actuator in the IP66/67 protective housing for adjusting dampers in industrial plants and in technical building installations

- Air damper size up to approx. 3.2 m<sup>2</sup>
- Torque motor 16 Nm
- Nominal voltage AC/DC 24 V

• Control Open/close (unsuitable for 3-point controls)

• Running time motor 7 s

• Optimum weather protection for use outdoors (for use in ambient temperatures up to -40°C, there is a separate actuator available with built-in heater)

## **Technical data**





Electrical data	Nominal voltage	AC/DC 24 V	
	Nominal voltage frequency	50/60 Hz	
	Nominal voltage range	AC 19.228.8 V / DC 21.628.8 V	
	Power consumption in operation	15 W	
	Power consumption in rest position	2 W	
	Power consumption for wire sizing	26 VA	
	Connection supply / control	Cable 1 m, 3 x 0.75 mm² (halogen-free)	
	Parallel operation	Yes (note the performance data)	
Functional data	Torque motor	16 Nm	
	Direction of motion motor	selectable with switch 0 (ccw rotation) / 1 (cw rotation)	
	Manual override	with push-button, can be locked (under protective housing)	
	Angle of rotation	Max. 95°	
	Angle of rotation note	can be limited on both sides with adjustable mechanical end stops	
	Minimum angle of rotation	Min. 30°	
	Running time motor	7 s / 90°	
	Sound power level, motor	63 dB(A)	
	Mechanical interface	Universal shaft clamp 1226.7 mm	
	Position indication	Mechanically, pluggable	
Safety data	Protection class IEC/EN	III, Safety Extra-Low Voltage (SELV)	
	Power source UL	Class 2 Supply	
	Degree of protection IEC/EN	IP66/67	
	Degree of protection NEMA/UL	NEMA 4X	
	Enclosure	UL Enclosure Type 4X	
	EMC	CE according to 2014/30/EU	
	Certification IEC/EN	IEC/EN 60730-1 and IEC/EN 60730-2-14	
	Certification UL	cULus according to UL60730-1A, UL60730-2-14 and CAN/CSA E60730-1 The UL marking on the actuator depends on the production site, the device is UL-compliant in any case	
	Mode of operation	Туре 1	
	Rated impulse voltage supply / control	0.8 kV	
	Pollution degree	4	
	Ambient temperature	-3040°C	
	Ambient temperature note	Caution: +40+50°C utilisation possible only under certain restrictions. Please contact your supplier.	



## **Technical data sheet**

Safety data	Storage temperature	-4080°C	
	Ambient humidity	Max. 100% RH	
	Servicing	maintenance-free	
Weight	Weight	3.6 kg	

#### Safety notes



- The device must not be used outside the specified field of application, especially not in aircraft or in any other airborne means of transport.
- Only authorised specialists may carry out installation. All applicable legal or institutional installation regulations must be complied during installation.
- Junction boxes must at least correspond with enclosure IP degree of protection!
- The cover of the protective housing may be opened for adjustment and servicing. When it is closed afterwards, the housing must seal tight (see installation instructions).
- The device may only be opened at the manufacturer's site. It does not contain any parts that can be replaced or repaired by the user.
- The cables must not be removed from the device installed in the interior.
- Self adaption is necessary when the system is commissioned and after each adjustment of the angle of rotation (press the adaption push-button once).
- To calculate the torque required, the specifications supplied by the damper manufacturers concerning the cross-section, the design, the installation situation and the ventilation conditions must be observed.
- The device contains electrical and electronic components and must not be disposed of as household refuse. All locally valid regulations and requirements must be observed.
- The actuator is not designed for applications where chemical influences (gases, fluids) are present or for utilisation in corrosive environments in general.
- The actuator may not be used in plenary applications (e.g. suspended ceilings or raised floors).
- The materials used may be subject to external influences (temperature, pressure, construction fastening, effect of chemical substances, etc.), which cannot be simulated in laboratory tests or field trials. In case of doubt, we definitely recommend that you carry out a test. This information does not imply any legal entitlement. Belimo will not be held liable and will provide no guarantee.
- Flexible metallic cable conduits or threaded cable conduits of equal value are to be used for UL (NEMA) Type 4X applications.
- When used under high UV loads, e.g. extreme sunlight, the use of flexible metallic or equivalent cable conduits is recommended.

Product features				
Fields of application	The actuator is particularly suitable for utilisation in outdoor applications and is protected against the following weather conditions: - UV radiation - Rain / Snow - Dirt / Dust - Air humidity - Alternating climate / frequent and severe temperature fluctuations (Recommendation: use the actuator with integrated factory-installed heating which can be ordered separately to prevent internal condensation)			
Simple direct mounting	Simple direct mounting on the damper shaft with a universal shaft clamp, supplied with an anti- rotation device to prevent the actuator from rotating.			
Manual override	Manual override with push-button possible (the gear is disengaged for as long as the button is pressed or remains locked). The housing cover must be removed for manual override.			
Adjustable angle of rotation	Adjustable angle of rotation with mechanical end stops. A minimum permissible angle of rotation of 30° must be allowed for. The housing cover must be removed to set the angle of rotation.			
High functional reliability	The actuator is overload protected, requires no limit switches and automatically stops when the end stop is reached.			



# **Technical data sheet**

## Home position

The first time the supply voltage is switched on, i.e. at the time of commissioning, the actuator carries out an adaption, which is when the operating range and position feedback adjust themselves to the mechanical setting range.

The detection of the mechanical end stops enables a gentle approach to the end positions, thus protecting the actuator mechanics.

The actuator then moves into the position defined by the positioning signal.



#### Accessories

Electrical accessories	Description	Туре
	Feedback potentiometer 10 kΩ add-on	P10000A
	Feedback potentiometer 1 kΩ add-on	P1000A
	Feedback potentiometer 140 Ω add-on	P140A
	Feedback potentiometer 200 $\Omega$ add-on	P200A
	Feedback potentiometer 2.8 k $\Omega$ add-on	P2800A
	Feedback potentiometer 5 k $\Omega$ add-on	P5000A
	Feedback potentiometer 500 $\Omega$ add-on	P500A
	Auxiliary switch 1 x SPDT add-on	S1A
	Auxiliary switch 2 x SPDT add-on	S2A
lechanical accessories	Description	Туре
	Cable gland for cable diameter Ø 410 mm	Z-KB-PG11
Options ex works only	Description	Туре
	Heater, with mechanical humidistat	HH24-MG
	Heater, with adjustable thermostat	HT24-MG

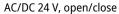
### **Electrical installation**

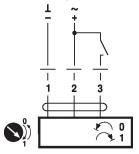


Supply from isolating transformer.

Parallel connection of other actuators possible. Observe the performance data.

## Wiring diagrams

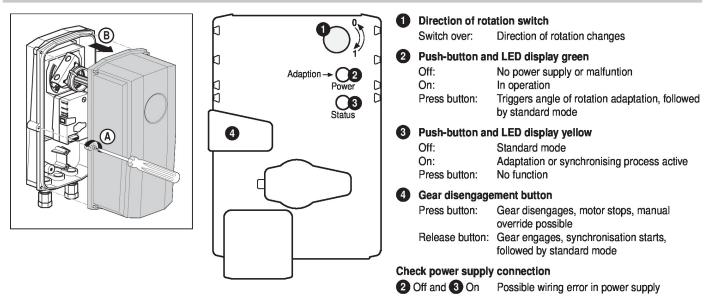




### Cable colours: 1 = black 2 = red 3 = white



# Operating controls and indicators

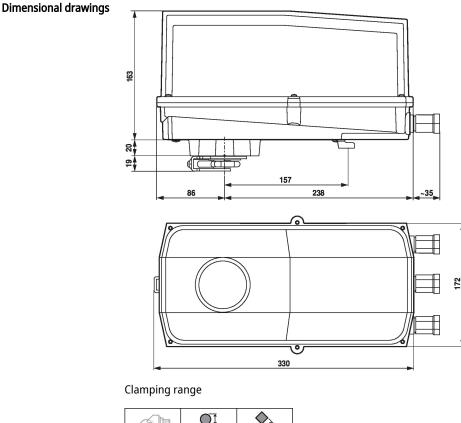


### Installation notes

Negative torque

 Max. 50% of the torque (Caution: Application possible only with restrictions. Please contact your supplier.)

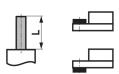
## Dimensions



	OI	<b>◆</b> ♪
	1222	1218
×	01	∎ <b>I</b>
R	2226.7	1218



# Shaft length



16...75